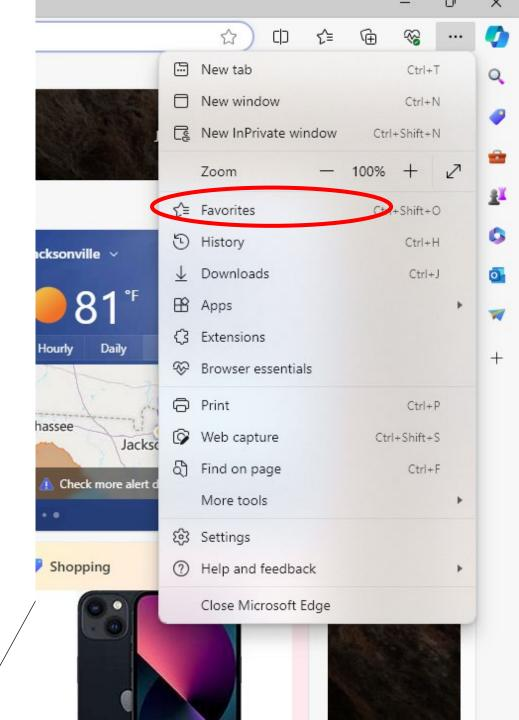
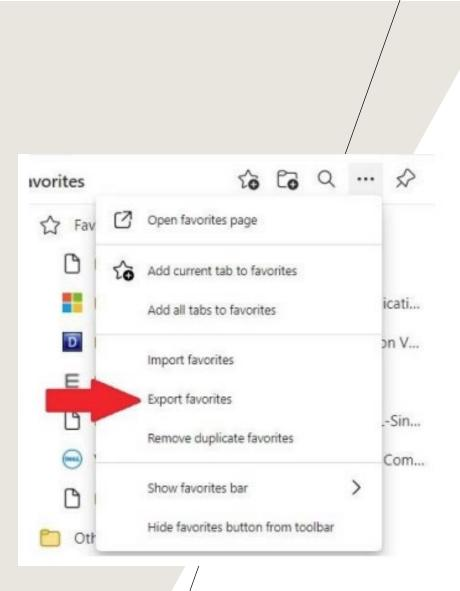
## EXPORT AND IMPORT BROWSER FAVORITES : MICROSOFT EDGE

## HOW TO:

1. Click on the three dots on the top right hand of your screen, then choose Favorites.





2. Click on the three bars on the top right hand of the browser window. Then, choose Export favorites.

3. Click Choose file. The File window will open. Save the favorites to your desktop as an HTML file. You can then upload the favorites file to your OneDrive (See OneDrive upload\download instructions) or move it to your "H" drive. Do not leave this file on your old workstation.

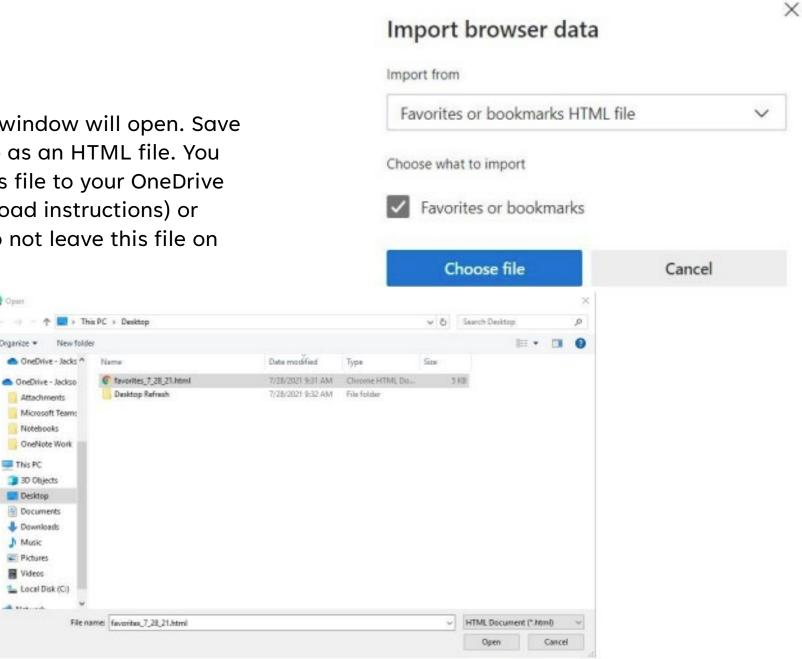
C Open

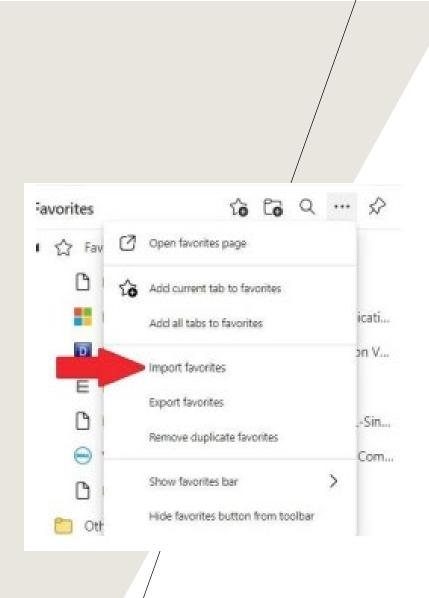
Organize \*

Notebooks

This PC 30 Objects Desktop Documents Downloads A Music Pictures Videos

Atak .....





4. Click on the three bars on the top right hand of the browser window. Then, choose Import favorites.

## 5. The File window will open. Choose the favorites from your desktop. Click Open

C Open								×
(· · · · ↑ ■ · This PC · Desistop					5	Search Decktop ,9		
Organize • New folder	i					10 *		0
OneDrive - Jacks *	Name	Date modified	Туре	Size				
OneDrive - Jackso	favorites_7_28_21.html	7/28/2021 9:31 AM	Chrome HTML Do		5 KB			
Attachments Microsoft Team: Notebooks OneNote Work This PC 30 Objects Desktop Desktop Documents Documents Downloads Music Pictures Videos Local Disk (Ci)	Dauktop Refrauk	7/28/2021 9:32 AM	File folder					
File na	mei favoritas_7_28_21.html				-	HTML Document (".h	0=0	×
						Open	Cance	ł.